The

series

by Jonas Stokke



The Ada series

Ada is petite and delicate, but welcomes you with an outstanding comfort with extra focus on lumbar support. This distinctive combination provides the ideal seating solution for long dinners, office environments, or corporate conference rooms.

With a big range of customization options, Ada can be used in any environment. With a selection of four leg choices, two width variations, two height options, and three unique armrest designs, Ada offers great adaptability to suit any setting or purpose.

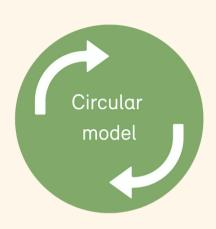


The advantages

The Ada series presents a multitude of compelling environmental advantages, embodying a circular model at its core.

The covers can effortlessly be replaced on-site by the customer, ensuring a prolonged lifespan. Furthermore, all components within the Ada series are designed for easy replacement, to enhance the longevity of the chair.



































Variations: MODELS



No arms

• Arms are delivered in Black - RAL 9005 or polished aluminum

Loop arms

 The Loop armrests may be purchased with the chair or at a later date and attached on any Ada chair without armrests

Ada High No arms Loop arms

- Arms are delivered in Black RAL 9005 or polished aluminum
- The Loop armrests may be purchased with the chair or at a later date and attached on any Ada chair without armrests

Variations: BASES









Swing

- Steel frame with cast cold foam
- Replaceable cover
- Delivered with plastic gliders
- Recommended for delivery in elastic fabric
- Shipped in 1 piece per package
- 360-degree swivel
- Infinitely adjustable/lockable tilting mechanism
- Solid base
- Standard color: Aluminum, Black RAL 9005 or polished aluminum

Sled base


- Stackable up to 4 pcs
- Steel frame with cast cold foam
- Replaceable cover
- Delivered with plastic gliders
- Recommended for delivery in elastic fabric
- Shipped in 1 piece per package
- Standard color: Steel, Black RAL 9005

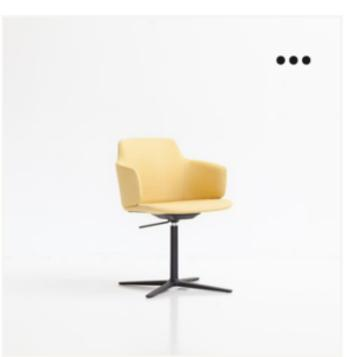
Office

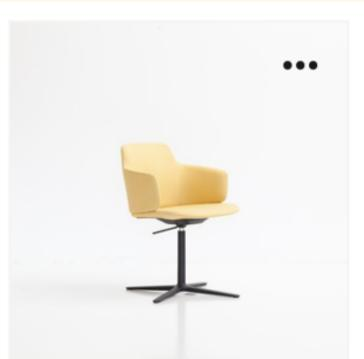
- Steel frame with cast cold foam.
- Replaceable cover.
- Delivered with wheels.
- Comes with standard height adjustment (46–58 cm).
- Recommended to be delivered in elastic fabric.
- Shipped one piece per package.
- 360-degree swivel.
- Infinitely adjustable/lockable tilting mechanism.
- Standard color: Aluminum, Black RAL 9005.

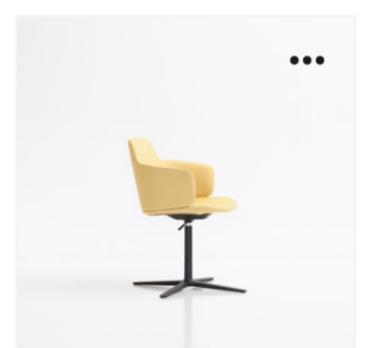
4 legs

- Steel frame with cast cold foam
- Replaceable cover
- Delivered with plastic gliders
- Recommended for delivery in elastic
- Shipped in 1 piece per package
- Standard color: Steel, Black RAL 9005







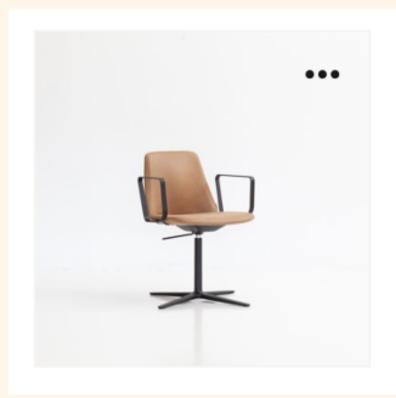



Ada Wide

Base: Swing

Ada Low

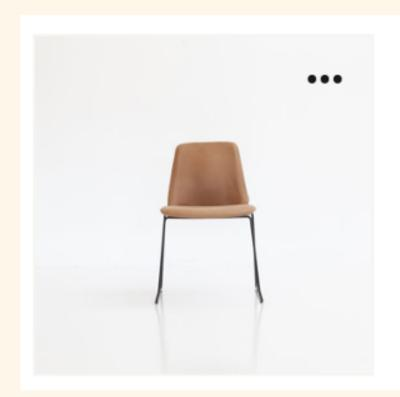
Base: Swing Loop armrests

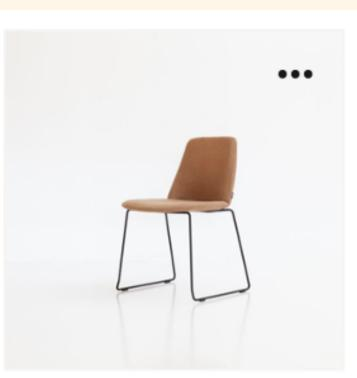


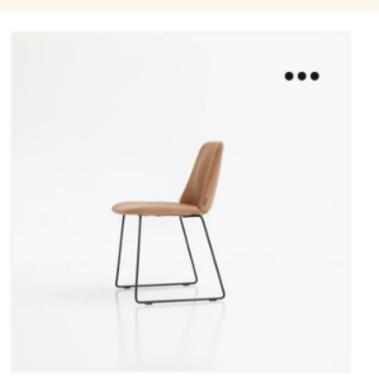


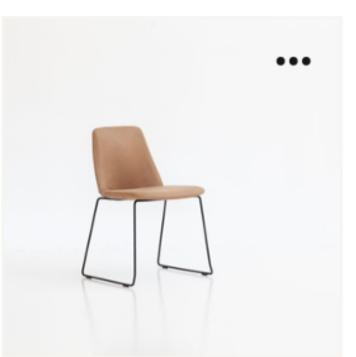













Ada Low

Base: Sled No Arms

Ada High

Base: Swing Loop armrests









Measurements:

in cm

Ada		Ada Wide	
W/D/H/Seating height		W/D/H/Seating height	
	54/56/81/48		59/56/81/48
	54/56/81/48		59/56/81/48
	54/56/81/48		59/56/81/48
	54/56/77-89/44-56		59/56/77-89/44-56

Ada Low, no arms

W/D/H/Seating height 48/56/81/48 48/56/81/48 48/56/81/48 48/56/77-89/44-56

Ada, Loop arms

W/D/H/Seating height
56/56/81/48
56/56/81/48
56/56/81/48
56/56/77-89/44- 56

Ada High Ada High, Loop arms W/D/H/Seating height W/D/H/Seating height 48/60/104/48 56/60/104/48 48/60/104/48 56/60/104/48 48/60/104/48 56/60/104/48 48/60/100-112/44-56 56/60/100-112/44-56









The designer

Jonas R. Stokke believes design is a terrific tool to create value for other human beings, and that there resides a responsibility when bringing new objects and services into the world. How is this creating value, and for whom? To Jonas that is a guiding principle. He is also fascinated by how you can manipulate and combine different materials, and this new object appears, which did not exist before.

The Ada series is his second collaboration with LK Hjelle.



II Hjelle